

Cubis[®]: The Lab Balance That Adapts to Your Process



turning science into solutions

Cubis[®] Premium Laboratory Balances

Universal balances often only offer limited options to adapt them to special workflows in laboratories. Therefore, standard operating procedures (SOPs) must frequently be adapted to the existing functionalities of laboratory balances. This does not apply to Sartorius Cubis[®]: they are the first laboratory balances that you can integrate into your individual workflows, as well as adapt to your weighing containers and the conditions at your workplace by using accessories and mechanical extensions.

Contents

- 4 Modularity
- 6 Operating Design
- 8 Q-Apps
- 10 Applications
- 12 Leveling
- 14 Communication
- 16 Draft Shield
- 18 Micro Balances
- 21 High-capacity Models
- 22 Safe Weighing
- 24 Advanced Pharma Compliance
- 28 Technical Specifications



4

Cubis[®]: Standard,



Personalized or Fully Customized? Your Choice



Since we launched the Cubis[®] range of premium laboratory balances in 2009, it has become the benchmark for use in regulated sectors that impose the highest requirements, such as in global pharmaceutical labs.

Modular Configuration

The first series of laboratory balances to feature a completely modular design, Cubis[®] enables you to combine your choice of display and control unit, weighing module, data interface module, and much more. You can choose from thousands of options to configure your balance to suit your individual needs and obtain the optimal solution for integration into your process.

Cubis[®] individual Software

With the unique Cubis[®] individual software, you can create your own fully individual profile for your specific requirements without additionally needing to use a computer. Start off by integrating data into your software infrastructure and continue right on up to implementing complete control of your weighing process.

Your benefits: quick, clearlydefined processes and accuracy.

New Models

sartorius

With the new high-capacity models, Cubis[®] now covers the entire range, from research and QC laboratories to testing laboratories. Cubis[®] offers a comprehensive range of accessories to choose from so you will find individual solutions that are best for your applications (see p. 20). 5

6

Reliable and Easy to Use with Standard Q-Guide or with Personalized Q-Apps

The Cubis[®] Operating Design

Beyond the Q-Guide standard user interface, Cubis[®] offers you personalized solutions with Q-Apps. You can choose from a wide variety of downloadable Q-Apps for laboratory applications. The advantage is that you and your operators can adapt or fully personalize them according to your process workflows or even configure them to meet your special requirements right from the start. In addition to aspects strictly involving metrological specifications, preparing for and performing a weighing procedure, compliance with the relevant regulatory standards is gaining ever-increasing importance. The Cubis[®] easy-to-operate Q-Guide concept speeds up lab workflows. Moreover, Q-Guide eliminates the need for you and other users to perform timeconsuming steps all on your own. Q-Guide is designed so that you only see what is needed for carrying out the task at hand. Once you have configured a task, Q-Guide will lead you interactively through the settings and display only the relevant information.

Cubis[®] Display and Control Units

MSA – The Ultimate Solution

- Top-of-the-line technology and information design
- Touch screen featuring high-resolution color TFT for brilliant reproduction of text and graphics
- Outstanding ease of use and display quality, especially for complex applications
- Q-Apps can be customized to your individual workflow



MSU – Classic and Universal

- High-resolution, generously sized, monochrome graphic display
- Keys that feature positive click action and precise activation of functions
- Classic key-operated control with the widest possible range of performance features





MSE – Weighing Pure and Simple

- Large, high-contrast liquid crystal display
 Easy-to-understand menu guidance with
- short text prompts
 Clearly structured keys for precise activation of functions
- For users without complex operations who primarily want to perform ultra-precise weighing

A Multitude of Standardized Q-Apps Ready for You

If you have a weighing task not covered by one of the standardized Q-Apps downloadable from the App Center, contact your responsible Cubis[®] individual specialist. Just for you, our specialist will create an individual Q-App configured to meet your specific application requirements.

Q-App: USP 34, C. 41 Step: 3 Sample Additi	on	Administrator 06/04/2012 01:01:56 pm		Q-App: Formulation Tare weighing	Administrator 16/10/2012 13:27:44
Max 2200 g + Sample6: Sample7: Sample8: Sample9: Sample10: Remove sample	2.003	d=0.0019 9 2.000 g 2.001 g 2.000 g 2.001 g 2.001 g	0	+ 220 g + 24.9 Please center container	
Abort				Abort	Proceed
pplication Example	2			Application Example	

sartoriu

Application Example Q-App: USP Chapter 41 Application Example Q-App: Formulation

8

Ø

3.6919 9

Cubis[®]. App-Solutely Individual

The Sartorius App Center: Download and **Test Your Preferred Apps**

You can readily download any standard Q-Apps from the Sartorius App Center and install these from an SD card in a Cubis[®] laboratory balance. Just test the Q-Apps of your choice for 30 days free of charge to discover all their winning capabilities for increasing efficiency in your daily lab work.

Easy Licensing for Permanent Use of Q-Apps

To permanently use your Q-App on your Cubis[®] balance, you must first activate the Q-App. Just enter the serial number of your Cubis[®] balance as well as your personal data. In just a few minutes, you will receive your individual Q-App activation code.

No Computers Needed!

In pharmaceutical labs, placing computers next to a balance is not necessarily desirable because this does not meet the strict cleanroom requirements that Sartorius lab balances comply with so effectively. You can use the new Q-Apps to completely transfer your operating procedure (SOP) to the balance and avoid using a computer.

2-App: Backweigher Light V3 Backweigh results	Administrator 12/10/2012 16.17.27				
Sample number: Exar	nple 1				
Residue:	4.0500 g				
Residue Percent:	81.0000 %				
Loss:	- 0.9500 g				
Loss Percent:	-19.0000 %				
Initial weight (net):	5.0000 g				
Backweight (net):	4.0500 g				
Tare:	7.8510 g				

Application Example Q-App: Differential Weighing (Backweigher Light V3)



Menu ► Device parameters ► SW activation code YAPPet Until: 2013-02-12 User defined calibration YAPP02 Until: 2013-02-12 Determination of the min sample weight YAPP83 Until: 2013-02-12 Initial-/Back weighing Back

Q-Apps: **Uniqueness Wins**

Turn your Cubis[®] lab balance into a Cubis[®] individual by integrating customer-specific applications, called Q-Apps. These are downloadable application programs that guide you step by step through a specific workflow sequence.

Q-Apps ensure that the procedures described in the corresponding SOPs are observed at all times. This makes Q-Apps an attractive alternative to implementing external middleware.

Q-Apps: Standard or Personalized

Besides individual Q-Apps that are performed according to your specific application, a variety of solutions for differential weighing, formulation and average weight control, or checking the net quantities filled are available as standard Q-Apps.

Standard Q-Apps additionally provide solutions for defining the starting point of your balance's operating range as well as for easy pipette calibration. With Q-Apps, you can carry out a specific workflow without needing to connect a computer.



www.sartorius.com/cubisindividual

Individual Integration into Your Application

Across the globe, pharmaceutical lab processes look similar at first glance. Yet their requirements are highly individual, especially for weighing processes. Everybody has their own approach for preparing samples, selecting vessels and placing samples in a weighing container. Therefore, a lab balance must simply adapt to your entire process – not the other way around.

With its practical array of optional accessories, Cubis[®] offers the potential for fully personalized application add-ons that enable faster and more efficient work and enhance your process reliability.



Touch-free Draft Shield Operation The motorized draft shield can be opened and closed without being touched – just a simple movement of your hand over the infrared sensor YHS01MS is all it takes. This provides additional safety, especially for applications involving toxic substances. In addition, the IR sensor can also be used to trigger other functions, such as printing, isoCAL or ionizer, etc.





Q-Grid Pan

This gridded weighing pan, Q-Grid (accessory option YWP03MS), is available for all Cubis[®] models with a readability of 10 mg and 100 mg, except for model 5202S and high-capacity precision models. Q-Grid lets you easily operate a balance with a large pan under laminar flow in safety powder hoods, workbenches or even in fume hoods, without restricting its performance. This saves considerable effort in busy pharmaceutical laboratories.



Q-Grip Holder

Q-Grip is a flexible and adaptable "one-size-fits-all" holder for bottles, test tubes, reaction containers and filters of up to 120 mm or nearly 5". Available as accessory option YFH01MS, it fits on all Cubis[®] semi-micro balances and analytical balances. Simply use it in place of the original weighing pan. Its individually adjustable angle ensures that you can maintain an ergonomic posture during filling and pipetting to transfer samples into various containers.

Q-Stat Ionizer

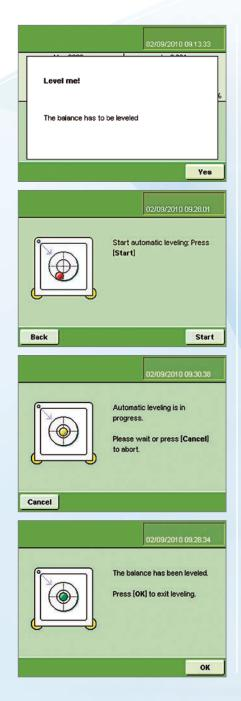
At the touch of a key, the Q-Stat ionizer integrated into the DI draft shield (see p. 16), eliminates electrostatic charges within seconds from sample containers and substances, preventing any interference with your weight measurements. The effective principle of four ion jets ensures that no disruptive air currents are generated during charge neutralization. This ensures that you will obtain stable and correct weighing results – independently of the ambient conditions.

Q-Level: Automatic, Motorized Leveling Now a Standard

Exact leveling of a lab balance is a key procedure in inspection equipment monitoring and is essential for reliable readings.

This is where the standardequipped Q-Level automatic motorized leveling provides valuable support. This feature enables you to define which tasks the balance will carry out for you and which you prefer to perform on your own.

Cubis[®] is the first lab balance that automatically checks, performs and documents its exact leveling. Leveling is started at the touch of a key or performed fully automatic when the isoCAL function is activated.



Monitoring Leveling

If the Cubis[®] continuous self-monitoring function detects that the balance is no longer level, an alert message will appear, prompting you to start the leveling process. Once started, internal motors level the balance in just seconds. You can track the progress of motorized leveling on the display. Almost instantly, the balance is ready again to provide reliable results.

* Leveling is done manually with interactive operator guidance on the display for balances that do not feature motorized leveling (models with a weighing capacity > 6,200 g or with a readability ≤ 0.001 mg).





Q-Com is a comprehensive communication concept that supports the requirement for integrating laboratory balances directly into the processes and IT structures of laboratories. The concept includes advanced data interfaces that enable communication with laboratory information management systems (LIMS) and other external software and communication protocols.

Q-Com









CLA Weigh	ing		Administrator 02/11/2010 09.30.38
Max	220 g	0.00005	d = 0.00001g
10 µl			_
20 µl			
30 µl			
40 µl			
Cancel	OK	Help	

for Unlimited Communication

Web Communication

Cubis[®] MSA features a Web Services communication platform as an option. This standardized communication technology permits external software systems, such as LIMS, ELN, etc. to display and use information, input fields, menus or complex operations on the touch screen of the balance. Bidirectional data transfer is enabled without complicated driver software. This eliminates the need to install computers, laptops or terminals in the direct vicinity of your balance.

SD Card as a Storage Medium

You can use an SD card to download all data, such as user master data or tasks, easily and securely from one Cubis[®] to another (no SD card port on the MSE display and control unit). Moreover, you can use this SD card as a storage medium for your measurement data.

Communication Protocols

Cubis[®] is standard-equipped to support ASCII and SICS communication protocols. You can therefore have your balance communicate with other manufacturers' software. Used with the MSA display and control unit, Cubis[®] can optionally communicate over XML.

Interfaces

All Cubis[®] balances have three standard-equipped interface ports (USB, RS232C, Ethernet [not on MSE]) and three optional ports (*Bluetooth*[®], PS/2, RS232C), enabling nearly any type of bidirectional communication. Now that's what we call maximum connectivity!

Configurable Printout

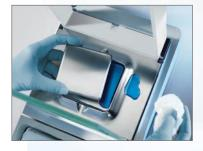
The scope and content of the information to be printed is freely selectable. Via the Sartorius YDP30 printer, it is even possible to print out barcodes and QR codes.

The Right Draft Shield for Any Task

All draft shield models for the Cubis[®] offer clear, practical advantages over conventional lab balances.

Thanks to the clever use of new materials, Cubis[®] draft shields feature high mechanical stability, yet their doors glide open effortlessly and silently. They provide outstanding visibility inside the entire weighing chamber and protect it against external influences that can interfere with weighing accuracy.

Unlike conventional lab balances on which an electrostatically charged draft shield can cause measurement errors, Cubis[®] eliminates these potential sources for error by a conductive coating on the glass panels of the draft shield.



No Compromises in Cleaning

Cubis[®] is well-protected against spillage of liquids. The weighing pan and the base plate of the draft shield are made of high-grade stainless steel and can be removed quickly and easily for thorough cleaning. In seconds, the balance will be ready again for your measurements.

Cleaning of the Draft Shield

For cleaning purposes, all doors of the draft shield can be disassembled in just a few steps without compromising the stability of the entire unit.



DF Draft Shield for Filter Weighing

Manual stainless steel draft shield specially designed for ultraaccurate weighing of filters; for balances with 0.001 mg or 0.0001 mg readability (weighing modules 6.6S or 2.7S; not for 3.6P).



DM Draft Shield

Automatic ultra-micro- and micro balance draft shield with learning capability; for models with 0.001 mg or 0.0001 mg readability (weighing modules 6.6S, 3.6P, 2.7S).



DI Draft Shield

Automatic analytical balance draft shield with an integrated ionizer for all models with 0.01 mg, 0.1 mg or 1 mg readability and for model 5202S.

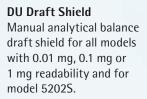







DA Draft Shield

Automatic analytical balance draft shield for all models with 0.01 mg, 0.1 mg or 1 mg readability and for model 5202S.





DE Draft Shield Manual draft shield for all models with 1 mg readability and for model 5202S.



DR Draft Shield Removable, flat draft shield made of stainless steel for all models with 1 mg readability and for model 5202S.

The Utmost Precision for the Smallest Sample Quantities

The high accuracy requirements in analytical testing and quantitative analyses in the pharmaceutical industry make the use of highresolution balances indispensable. FDA compliance is only possible with laboratory balances that meet the minimum accuracy requirements of the US Pharmacopeia. Therefore, micro balances or even ultra-micro balances are needed to weigh samples less than 10 mg.

In addition, the substances to be analyzed are often only available in very small quantities and can also be expensive. In other cases, they may be so potent that users can only work with minimum quantities for their own protection. Our Cubis[®] ultra-micro- and micro balances offer you the highest levels of safety, reliability of weighing results and conformity with the required standards. Drartshd Menu

In particular, the motorized all-glass draft shield helps accelerate workflows for fatigue-free weighing of minimum sample quantities. Moreover, the intelligent learning capability allows adaptation of the balance to any workflow.



Efficient Cleaning

Easy and fast cleaning is especially important when working with minute sample sizes, as it helps prevent crosscontamination. All parts of the draft shield can be removed fast and easily. After cleaning, the balance is ready to be used again just as quickly.





Filter Weighing

The special DF stainless steel filter draft shield is optimally designed to minimize the interfering effects of static electricity. A choice of weighing pan diameters is available to accommodate different filter sizes (50 mm is standard | 75 mm and 90 mm are optional).



High-performance Weighing Made Easy If you do not have any complex application requirements, but still require weighing results with uncompromising reliability, the MSE display unit in conjunction with the weighing modules of the micro balances and ultra-micro balances offers a perfect and cost-effective solution.



On extra-size Cubis[®] weighing pans of 400×300 mm (nearly $16'' \times 12''$), even large vessels will have enough space for safe and secure positioning. The sleek high-quality pan surfaces and easily removable control units permit quick and thorough cleaning.

With a removable display for remote or raised use on a support arm (accessory option YDH02MS), you can set up your balance the way you need it to minimize stress and strain, even when working with heavy loads.







Speed and Reliable Results

for the Largest Sample Sizes – with Cubis[®] High-capacity Balances

The requirements on your balance also change as your sample sizes increase. In the harsh environment of technical plants, large sample container dimensions call for significantly more rugged weighing instruments, apart from demands place on protection and cleaning of the balances.

Featuring IP 54 protection and top-quality, smooth surfaces, the new Cubis[®] high-capacity balances are more than capable of withstanding these conditions. They consistently deliver reliable results, even under the most adverse conditions – with an unwavering readability of 0.1 g for loads of up to 70 kg.

Cubis[®] high-capacity models also feature the full spectrum of options for easy process integration. With the MSA display and Q-Apps, they offer you a wide range of options for unique, customized solutions.

Cubis[®] continuously monitors whether it is perfectly level. Quick manual leveling takes just a few steps with interactive operator guidance prompts shown on the display.

sartorius

Safety Powder Hoods

Systematic Safety

sa

Safety Po

4

Two major requirements are paramount when toxic, powdery samples are weighed: Safety comes first, closely followed by the accuracy of initial weights as the second priority.

The Sartorius safety weighing station, consisting of a safety powder hood (SPH) and a Cubis[®] lab balance, is the professional solution to both of these requirements.

The safety powder hood creates a contained area around the lab balance which prevents all air and finely powdered particulates from entering into the user's respiratory system. At the same time, due to the constant rate of pure air drawn inside the hood and the low-turbulence flow within the hood, consistent and reproducible weighing results are guaranteed.

The balance and weighing hood are a perfectly matched system. They provide perfect operator protection, while delivering absolutely correct weighing results.

The Cubis[®] Safety Concept - Application-oriented and Flexible

- The mechanical level indicator of a balance is often difficult or even impossible to see inside a hood. This leads to parallax errors during leveling and ultimately to incorrect weight measurement results. With Q-Level, an optional feature on balances with a weighing capacity of \leq 6.2 kg and a readability of > 0.001 mg, motorized leveling can be performed automatically inside the hood.
- With the optional infrared sensor YHS01MS, the draft shield can be opened hands-free and the balance can be tared. This reduces the risk of contamination.

- The *Bluetooth*[®] interface module eliminates the need for cables that can become contaminated so that the YDP10BT-0CE printer can be operated wirelessly outside the hood.
- The Q-Stat ionizer integrated into DI draft shield (see p. 11), not only reduces the interfering effects of static electricity.
 This highly effective device also prevents samples from adhering to a spatula, which can lead to frustration and contamination when a user tries to shake off a sample and ends up spilling it.
- With the sample holder
 YFH01MS, the best ergonomics
 are ensured for weighing-in
 under the difficult conditions
 in the hood.
- With the grid weighing pan YWP03MS, even lab balances without draft shields (readability of 10 mg or 100 mg) can be operated in the air flow of the hood without any problems.



The Safety Powder Hoods are Available in Four Different Sizes:									
	Width		Depth		Height				
SPH32	30" (762 mm)	×	32" (813 mm)	x	32.5" (826 mm)				
SPH32B	30" (762 mm)	×	32" (813 mm)	x	32.5" (826 mm)				
SPH48	30" (762 mm)	×	48" (1219 mm)	x	32.5" (826 mm)				
SPH48B	30" (762 mm)	×	48" (1219 mm)	×	32.5" (826 mm)				

All models consist of:

Ductless safety powder hood with two HEPA filters and one prefilter with continuous laminar flow protection from particulates at 0.3µm at 99.97% efficiency and low airflow audible and visual alarms. A waste disposal port comes standard on "B" models only.



Sartorius guarantees that balances used inside the SPH will fulfill their technical specifications, such as reproducibility and starting point of the operating range, according to USP.

Advanced Pharma Compliance for Use in Regulated Sectors

With its integrated Advanced Pharma Compliance (APC) package, Cubis[®] offers the best support to guarantee qualified results. The APC package features a broad range of functions that ensure perfect balance and process monitoring and guarantee the compatibility and traceability of your results.

atastian Compliance Su



Tamper Protect	tion Compliance Support
ŀ	Hierarchical password protection
	ntegrated alibi memory
	Jser management
	Calibration storage
	Audit trail
F	Action hierarchies for warning and intervention functions
Monitoring of	Inspection and Testing Equipment
Self-te	st
L	eveling control
F	Automatic motorized leveling, Q-Level
ŀ	Automatic time- and temperature-dependent calibration, isoCAL
	Monitoring of the operating range starting point according to USP 41, SQmin
A	Automatic repeatability test, reproTEST
Suppor	t Guidance
Ν	Nonitoring pre-selectable calibration routines in UserCal (with Q-App)
Γ	Determination of measurement uncertainty in accordance with USP Ch. 41 (with Q-App)
[Displaying measurement uncertainty, SURE
Data Processin	g Data Integration Process Integration
Applica	tions Workflows
[Downloadable applications (Q-Apps)
1	ntegration of individual SOPs (workflows)
	Direct LIMS integration
F	Advanced communication via web services
Interfa	ces
9	Serial
1	Network-compatible
Operational Su	ipport Ease of Use Ergonomics
	ntegrated electrostatic eliminator, Q-Stat (with DI draft shield)
	Adjustable vessel holder, Q-Grip
N	Neighing pan for laboratory fume hood or laminar flow bench, Q-Grid
	nfrared sensor, foot switch, barcode scanner (optional accessories)
F	Programmable automatic draft shield doors







Cubis[®] MSA

Cubis[®] MSU

Cubis[®] MSE

•	•	
•	•	
•	•	
•	•	
•	•	
•	•	
•	•	•
•	•	•
•	• •	•
• • •	• • • •	• • •
•	• • • • •	• • •
•	• • • • • • • • • • • • • • • • • • • •	• • •
•	• • • • • • • • • • • • • • • • • • • •	• • •
•	• • • • • • • • • • • • • • • • • • • •	• • •

• •

•		
•		
•		
•		

- •
 •
 •

 •
 •
 •
 •

 •
 •
 •
 •

 •
 •
 •
 •

 •
 •
 •
 •
- •
 •
 •


 •
 •
 •
 •

 •
 •
 •
 •

Advanced Pharma Compliance for Use in Regulated Sectors

Balance Monitoring

The first balance with automatic motorized leveling: Q-Level



Q-Level enables you to have your balance automatically leveled by motors at the touch of a key. In the process, the Cubis[®] balance checks whether it is perfectly level and will immediately alert you whenever it has to be re-leveled (automatic messaging only on models with a capacity of \leq 6.2 kg and a readability of > 0.001 mg).

 $\ensuremath{\mathbb{Q}}\xspace$ Level combines novel sensors and the most advanced display

technology, making it easier and faster for you to level the balance accurately. Cubis[®], along with MSA or MSU display and control units, offers interactive prompting to guide you during manual leveling. While Q-Level is active, the display will show you all the information you need: the position of the air bubble as well as text prompts, or icons on MSE, so you know which leveling foot to turn in which direction.

Process Monitoring

User Management

User Profile Name:	Bill Balance	
Password		

User Profile Name | Password management for tamperproof security.

Action Hierarchy



Cubis[®] has warning and reminder functions in combination with a configurable action hierarchy for leveling, determining the USP Chapter 41 starting point of the operating range, and for calibration | adjustment.

Compatibility and Traceability

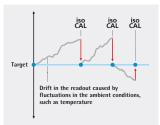


Audit Trail



Logs important changes to the balance, so any errors or other non-conforming items can be quickly traced to the source.

Fully Automatic Calibration | Adjustment with isoCAL



You can choose to have the isoCAL function perform fully automatic calibration and adjustment after a factory preset or user-definable interval has elapsed. In addition, when a factory preset or user-definable temperature difference is exceeded, isoCAL will automatically trigger calibration and adjustment again.

Linearization

So-called linearity errors occur when there are any deviations from the theoretical linear slope of a balance's characteristic curve. Optimal linearization is required in order for your balance to meet its high accuracy criteria. That's why Cubis[®] eliminates these errors by automatically performing linearization.

Repeatability: ReproTEST

Cubis[®] lets you determine the standard deviation right where your balance is installed so you can check the repeatability of your weighing results: just one touch of a key is all it takes. This convenient reproTEST feature enables you to quickly determine whether the balance's environment is suitable so your balance will consistently deliver optimal and reliable weight measurements.

SQmin Function

During a weighing process, Cubis[®] monitors compliance of the starting point of its operating range with USP requirements. Once Cubis[®] has determined the starting point of an operating range, it will alert you whenever a value goes below this lowest point and will identify any unacceptable weights recorded or transferred.

DAkkS Measurement Uncertainty

Following internationally recognized DakkS calibration by the Sartorius Services unit, the characteristic curve of the measurement uncertainty can be read into the software of your Cubis[®]. As a result, you can choose between having the absolute or relative measurement uncertainty as well as the process accuracy displayed for every weight measured.

Task Management

The task management function enables you to define application workflows in your Cubis[®]. After you have configured a task workflow, you and your other operators will be guided interactively through your weighing process. Information not relevant to this process will be hidden to ensure error-free operation and to let you concentrate fully on the essentials of the task at hand.

Alibi Memory



A built-in alibi memory ensures traceable transfer of legal-for-trade weighing data to your computer.

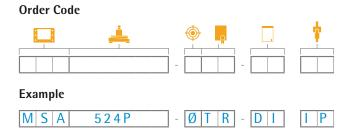
GLP Certificate

We asked an independent institute known for its strict vigilance to test and evaluate the suitability of a representative sample of many Cubis[®] series balances for use in GLP environments. These balances were equipped with an MSA display and control unit for testing. The outcome: the suitability of Cubis[®] for use in these environments was unconditionally certified.

Risk Analysis

A representative sample of many Cubis[®] series balances with an MSA display and control unit had to pass risk analysis testing according to the proactive method of FMEA (Failure Modes and Effects Analysis) as the basis for a GLP suitability review and cleaning validation. The results of this analysis are available on request.

Technical Specifications



Note: Please use the adjacent fields to enter the selection made for each icon.

Cubis[®] Display and Control Units

Select the display and control unit and enter it in the field identified by the icon in the order code.

Types	MSA	MSU	MSE
Operation	Touch screen, keys for important basic functions	Keys	Keys
Display	High-resolution color TFT, 5.7" graphical display	High-resolution black white, 5.7" graphical display	Liquid crystal display, black white
Adaptation of the display and control unit	Tiltable display, removable display and control unit	Tiltable display, removable display and control unit	Removable display and control unit
Standard data interfaces	 USB port (integrated into weigh RS-232C accessory interface, 29 module) Ethernet (integrated into display Choice of data protocols available software designed for external Bluetooth[®] (optional accessory) 	 USB port (integrated into weighing module) RS-232C accessory interface, 25-pin (integrated into weighing module) Bluetooth® (optional accessory) 	
SD card reader	Integrated as standard into display and control unit	Integrated as standard into display and control unit	-
Operation of motorized draft shield (only for DA, DI or DM draft shields)	Activated by side keys or touch- free using IR sensor (optional); learning capability	Activated by side keys or touch- free using IR sensor (optional); learning capability	Activated by key or touch-free using IR sensor (optional); learning capability
Applications	Mass unit conversion, SQmin function for operating range starting point according to USP, isoCAL automatic calibration adjustment function, individual identifiers, density determination, statistics, calculation, averaging, formulation, weighing in percent, time-controlled functions, totalizing, DAkkS measurement uncertainty, second tare memory, counting, checkweigh- ing, alibi memory, audit trail	Mass unit conversion, SQmin function for operating range starting point according to USP, isoCAL automatic calibration adjustment function, individual identifiers, density determination, statistics, calculation, averaging, formulation, weighing in percent, time-controlled functions, totalizing, DAkkS measurement uncertainty, second tare memory, counting, checkweigh- ing, alibi memory, audit trail	Mass unit conversion, isoCAL automatic calibration adjustment function, density determination (buoyancy method only), calculation, averaging, net total formulation, weighing in percent, counting, totalizing
Personalizable with Q-Apps	 Downloadable Q-Apps Customer-specific modifica- tions on request 	-	-



Cubis[®] Weighing Modules

Please enter the model name, starting from the left, in the field identified by the icon in the order code.

	Readability [mg]	Weighing capacity [g]	Weighing pan (W × D) [mm]	Typical stabiliza- tion time [≤s]		Repeatability [≤±mg]	Linearity [≤±mg]	Eccentric load [mg]* (Test load [g])	Optimum starting point of the operating range [mg]**
Ultra-Micro 0.0001 mg	Balances								
2.7S	0.0001	2.1	Ø 20	7	10	0.00025	0.0009	0.0025 (1)	0.082***
Micro Balar 0.001 mg	ıces								
6.6S	0.001	6.1	Ø 30	5	8	0.001	0.004	0.004 (2)	0.82***
3.6P	0.001 0.002 0.005	1.1 2.1 3.1	Ø 30	5	8	0.003 0.004 0.005	0.004	0.005 (1)	0.82***
Semi-Micro 0.01 mg	Balances								
225S	0.01	220	85 × 85	2	6	060 g: 0.015 60220 g: 0.025	0.1	0.15 (100)	8.2
225P	0.01 0.02 0.05	60 120 220	85 × 85	2	6	060 g: 0.015 60220 g: 0.04	0.15	0.2 (100)	8.2
125P	0.01 0.1	60 120	85 × 85	2	6	060 g: 0.015 60120 g: 0.06	0.15	0.15 (50)	8.2
Analytical E 0.1 mg	Balances								
524S	0.1	520	85 × 85	1	3	0.1	0.4	0.3 (200)	82
524P	0.1 0.2 0.5	120 240 520	85 × 85	1	3	0.15 0.2 0.4	0.5	0.4 (200)	82
324S	0.1	320	85 × 85	1	3	0.1	0.3	0.3 (200)	82
324P	0.1 0.2 0.5	80 160 320	85 × 85	1	3	0.1 0.2 0.4	0.5	0.4 (200)	82
224S	0.1	220	85 × 85	1	3	0.07	0.2	0.2 (100)	82
124S	0.1	120	85 × 85	1	3	0.1	0.2	0.2 (50)	82

* Position according to OIML R76
 ** According to USP (United States Pharmacopeia) Chapter 41, the optimal operating range is defined as the range from 820 d to the maximum weighing capacity. Depending on the installation location and environmental conditions, the value may be higher.
 *** With DM draft shield



Cubis[®] Weighing Modules

Please enter the model name, starting from the left, in the field identified by the icon in the order code.

Precision Ba	Readability [mg] alances	Weighing capacity [g]	Weighing pan (W × D) [mm]	Typical stabiliza- tion time [≤s]	Typical response time [≤s]	Repeatability [≤±mg]	Linearity [≤±mg]	Eccentric (off- center) [mg]* (Test load [g])	Optimum starting point of the operating range [g]**
5203S	1	5,200	140 × 140	1	2	1	5	2 (2,000)	0.82
5203P	1 2 5	1,200 2,400 5,200	140 × 140	1	2	1	5	2 (2,000)	0.82
3203S	1	3,200	140 × 140	1	2	1	5	2 (1,000)	0.82
2203S	1	2,200	140 × 140	1	1.5	1	3	2 (1,000)	0.82
2203P	1 10	1,010 2,200	140 × 140	1	1.5	1 6	5	3 (1,000)	0.82
1203S	1	1,200	140 × 140	1	1.5	0.7	2	2 (500)	0.82
623S	1	620	140 × 140	0.8	1	0.7	2	2 (200)	0.82
623P	1 2 5	150 300 620	140 × 140	0.8	1	1 2 4	5	4 (200)	0.82
323S	1	320	140 × 140	0.8	1	0.7	2	2 (200)	0.82
14202S	10	14,200	206 × 206	1	1.5	10	30	20 (5,000)	8.2
14202P	10 20 50	3,500 7,000 14,200	206 × 206	1	1.5	10 20 40	50	40 (5,000)	8.2
10202S	10	10,200	206 × 206	1	1.5	7	20	20 (5,000)	8.2
8202S	10	8,200	206 × 206	1	1.5	7	20	20 (5,000)	8.2
6202S	10	6,200	206 × 206	1	1.5	7	20	20 (2,000)	8.2
6202P	10 20 50	1,500 3,000 6,200	206 × 206	1	1.5	7 20 40	50	50 (2,000)	8.2
5202S	10	5,200	140 × 140	0.8	1	6	10	10 (2,000)	8.2
4202S	10	4,200	206 × 206	0.8	1	7	20	30 (2,000)	8.2
2202S	10	2,200	206 × 206	0.8	1	7	20	20 (1,000)	8.2
1202S	10	1,200	206 × 206	0.8	1	7	20	20 (500)	8.2
12201S	100	12,200	206 × 206	0.8	1	50	100	200 (5,000)	82
8201S	100	8,200	206 × 206	0.8	1	50	100	200 (5,000)	82
5201S	100	5,200	206 × 206	0.8	1	50	100	200 (2,000)	82

High-capacity Balances

70201S	100	70,200	400 × 300	1.5	100	500	500 (20,000)	82
36201S	100	36,200	400 × 300	1.5	100	200	300 (10,000)	82
36201P	100 1,000	10,200 36,200	400 × 300	1.5	100 500	200	300 (10,000)	82
20201S	100	20,200	400 × 300	1.5	100	200	300 (5,000)	82
70200S	1,000	70,200	400 × 300	1	500	1,000	1,000 (20,000)	820
36200S	1,000	36,200	400 × 300	1	500	1,000	1,000 (10,000)	820

* Position according to OIML R76
 ** According to USP (United States Pharmacopeia) Chapter 41, the optimal operating range is defined as the range from 820 d to the maximum weighing capacity. Depending on the installation location and environmental conditions, the value may be higher.



Cubis[®] Leveling

Select the type of leveling mode and enter " \emptyset " or "1" in the field identified by the icon in the order code.

- Cubis[®] shows the level indicator on the display and provides support for rapid leveling (a standard feature on MSA and MSU display and control units; for MSE units, only symbols are provided to support manual leveling).
- Fully automatic, motorized Q-Level leveling at the touch of a key (available for all Cubis[®] weighing modules with a weighing capacity of > 6.1 g and \leq 6,200 g).



Test Certificates

Select a test certificate and enter the certificate type in the field identified by the icon in the order code.

TR Like ØØ, but with a detailed test report



Cubis[®] Draft Shields

Select a draft shield and enter the identifier in the field identified by the corresponding icon in the order code.

- **D0** Flat, stainless steel weigh pan with no draft shield for weighing modules with a pan size of 206×206 mm and 400×300 mm.
- **DR** Flat, stainless steel weighing pan draft shield (removable, with no glass components) for all precision balances with a readability of 1 mg and weighing module 5202S.
- **DE** Manual, glass draft shield for all precision balances with a readability of 1 mg and weighing module 5202S.
- **DU** Manual, glass analytical draft shield with smooth-action doors that open wide and provide unimpeded access to the weighing chamber without interfering braces. For all models with 0.01 mg, 0.1 mg, and 1 mg readability and weighing module 5202S.
- **DA** Automatic, glass motorized draft shield with learning capability for user-friendly operation and easy customization to the changing requirements of different applications. For all models with 0.01 mg, 0.1 mg, and 1 mg readability and weighing module 5202S.
- **DI** Identical to the DA draft shield, but also includes an integrated ionizer to eliminate interfering electrostatic charges on samples and sample containers.
- **DM** Automatic, motorized, round 100% glass draft shield with learning capability for ultra-micro and micro balances with a readability of 0.0001 mg and 0.001 mg (2.7S, 6.6S and 3.6P weighing modules).
- **DF** Manual, stainless steel draft shield for weighing filters with diameters of up to 50 mm (75 mm and 90 mm pans optional) in ultra-micro and micro balances with a readability of 0.0001 mg and 0.001 mg (not for weighing module 3.6P). Designed to minimize the effects of static electricity.



Interface Module Options

- For every balance, you can select an additional interface module.
- IR RS-232 interface, 25-pin
- IB Bluetooth[®] interface
- IP RS-232 interface, 9-pin, incl. PS/2 interface

Cubis[®] Optional Accessories

Printers and Communication

Thermal Transfer/Direct Thermal Printer (order paper separately)	YDP30
Standard paper & ink ribbon set for YDP30 (fade-resistant)	69Y03285
Self-adhesive paper & ink ribbon set for YDP30 (fade-resistant)	69Y03286
Self-adhesive labels for YAPP11 & YDP30, 58 × 100 mm (Qty 350)	69Y03094
Self-adhesive labels for YAPP11 & YDP30, 58 × 76 mm (Qty 500)	69Y03093
Self-adhesive labels for YAPP11 & YDP30, 58 × 30 mm (Qty 1,000)	69Y03092
Standard paper for direct thermal printing on YDP30, set of 5 rolls	69Y03287
Self-adhesive paper for direct thermal printing on YDP30, set of 5 rolls	69Y03288
Verifiable data printer for connection to RS-232, 25-pin, accessory interface	YDP10-0CE
Verifiable data printer with Bluetooth [®] data transmission (with YDO01MS-B or option IB only)	YDP10BT-0CE
Data printer, with statistics and time date function	YDP20-0CE
Ink ribbon for YDP10-0CE, YDP10BT-0CE, and YDP20-0CE	6906918
Paper rolls for printer YDP10-0CE, YDP10BT-0CE, and YDP20-0CE; 5 rolls, each with 50 m	6906937
Data interface Bluetooth [®] for wireless connection of data printer YDP10BT-0CE	YDO01MS-B
RS-232C data interface, 9-pin including PS/2 for connecting a computer or keyboard	YDO01MS-P
RS-232C data interface, 25-pin for connection of Cubis® accessories	YDO01MS-R
Display cable, 3 m, for Cubis [®] MSA and MSU models for detached setup of display and weighing unit (installation by Sartorius Service or in factory [order VF4016])	YCC01-MSD3
Display cable, 3 m, for Cubis [®] MSE models, for detached setup of display and weighing unit (installation by Sartorius Service or in factory [order VF4016])	YCC01-MSED3
Cable, 3 m, between weighing module and electronics module for Cubis [®] models with 0.01 mg 0.001 mg 0.0001 mg readability	YCC01-MSM3
Installation display cable 3 m for Cubis [®] models, for detached setup of display and weighing unit	VF4016
25-pin RS232 to USB cable	YCC01-USBM2
RS-232C connection cable to connect computer with 9-pin; COM interface, length 5 ft	YCC05-001M2
Sartorius Wedge for Windows, software for data communication via USB and Ethernet (does not include cable)	YSW02

Displays and Input|Output Elements

MSA control unit with color TFT graphic display and touch screen	YAC01MSA
MSE control unit with backlit liquid-crystal display and tactile keys	YAC01MSE
MSU control unit with backlit black white graphic display and tactile navigation keys	YAC01MSU
Barcode scanner with connection cable for PS2, 120 mm reading range (1D only)	YBR03PS2
QR barcode reader with connection cable for PS2	YBR04PS2
Foot switch for printing, taring, or using a different function key; key function selectable by menu code, incl. T-connector	YFS01
Infrared sensor for touch-free activation of functions (e.g., controlling the draft shield)	YHS01MS
Hand switch for printing, taring, or using a different function key; key function selectable by menu code, incl. T-connector	YHS02
Foot switch for activating the OPEN CLOSE draft shield functions (only in combination with DA and DI draft shield), taring and printing	YPE01RC
Additional display, LCD, digit height 13 mm, backlit	YRD03Z
3-segment checkweighing display, red – green – red, for plus minus measurements, incl. T-connector	YRD11Z

The brand name and logo for *Bluetooth®* wireless technology are the property of *Bluetooth®* SIG Inc. The use of this brand name and trademark by Sartorius AG is under license. Other brand names and trademarks are the property of their respective owners.

Pipette Calibration Hardware

Pipette calibration kit (hardware) for models with 0.1 mg and 0.01 mg readability	YCP04MS
Consists of moisture trap and all required adapters	
Pipette calibration kit (hardware) for micro balance weighing module 6.6S	VF988
Consists of moisture trap and all required adapters	
Pipette Check Light V1. Pipette testing according to ISO 8655 for MSA display	YAPP04
Pipette Check Advanced. Pipette testing according to ISO 8655, with pipette database and analysis of the last test series via HTML for MSA display	YAPP042
Filter Weighing and Anti-static Accessories	
Anti-static weighing pan, 130 mm diameter, for weighing modules with a readability of 0.1 mg or 0.01 mg	YWP01MS

and state neighning part too nin diameter for neighning modules men a reading of one mig of one mig	
Filter weighing pan, 75 mm diameter, for ultra-micro and micro balance models (weighing modules 6.6S, 2.7S; only for DF draft shield)	VF2562
Filter weighing pan, 90 mm diameter, for ultra-micro and micro balance models (weighing modules 6.6S, 2.7S; only for DF draft shield)	VF2880
Ionization blower to eliminate electrostatic charges on sample containers and samples	YIB01-0UR
Stat-Pen ionization probe for discharging electrostatically charged samples and filters	YSTP01

Special Applications


Density determination kit for solids and liquids, for weighing modules with a readability of 0.01 mg and 0.1 mg	YDK01MS
Density determination kit for solids and liquids, for weighing modules with a readability of 1 mg	YDK02MS
Q-Grip, universal holder for containers used for weighing and filters up to a diameter of 120 mm (replaces the original weighing pan; for Cubis [®] models with 0.01 and 0.1 mg readability)	YFH01MS
\overline{Q} -Grid weighing pan for Cubis [®] models with a readability of 10 mg or 100 mg (pan size of 206 × 206 mm) for weighing in laboratory hoods, safety powder hoods or workbenches (reduces exposure of the weighing pan to lift by strong air current; replaces standard weighing pan)	YWP03MS

Anti-Vibration Solutions

Balance table made of granite, for weighing with vibration dampening	YWT03
Weighing table made of wood, with decoupled centered granite plate	YWT09
Granite Platform (13" × 15") with vibration isolators	U1-21201315
Granite Platform (16" × 21") with vibration isolators	U1-24201621

Weighing Accessories

Aluminum weighing boat, 4.5 mg (pack of 250) for ultra-micro and micro balance models	U1-6565-250
Support arm for 10 100 mg precision weighing modules for raised mounting of MSE, MSU and MSA display and control units	YDH01MS
Support arm for precision weighing modules with 100 mg $ $ 1 g readability and weighing capacity \ge 20 kg for raised mounting of MSE, MSU and MSA display and control units	YDH02MS
Hook for below-balance weighing; for precision weighing modules with 100 mg $ $ 1 g readability and weighing capacity \geq 20 kg	69EA0040



USA

Sartorius Corporation 5 Orville Drive, Suite 200 Bohemia, NY 11716

Phone +1.631.254.4249 Toll-free +1.800.635.2906 Fax +1.631.254.4253



www.sartorius.us

Canada Sartorius Canada, Inc. 1173 North Service Road West D4 Oakville, ON L6M 2V9

Phone +1.905.569.7977 Toll-Free +1.800.668.4234 Fax +1.905.569.7021



www.sartorius.com